

Kenora Police Services Board Regular Meeting Agenda

Thursday, June 24, 2021 8:00 a.m. Virtual Attendance

https://video.isilive.ca/kenora/

- 1. Roll Call
- 2. Declarations of Pecuniary Interest
- 3. Approval of the Agenda Resolution #1
- 4. Presentations/Delegations
- 5. Minutes of the Previous Meeting(s) Resolution #2
 - Regular Kenora Police Services Board April 27, 2021
- 6. Business Arising from Minutes (Outstanding Items)
- 7. Receipt of Correspondence Resolution #3
 - ➤ May 3 OAPSB Proposed Regs under the CSPA
 - ➤ May 5 OAPSB Update Detachment Board Execution
- 8. New Business
 - Strategic Planning Process
- 9. Detachment Commander's Report Resolution #4
 - April & May 2021 Statistical Information
- 10. Next Meeting Date
 - ➤ September 30, 2021 @ 9:00 a.m. City Hall Council Chambers or virtual
- **11**. **Adjournment –** Resolution #5

That in accordance with Subsection 35(4) of the Police Services Act, authorization is now given for the Police Services Board to adjourn to a closed session under section:

- (b) Intimate financial or personal matters (1 item)
- 12. Reconvene to Open Session
- **13**. **Adjournment –** Resolution #6



Kenora Police Services Board Regular Meeting Minutes

Tuesday, April 27, 2021 8:00 a.m. Virtual Attendance

Due to the COVID-19 Pandemic, the Board met electronically as permitted by the Provincial Emergency order. Citizens and our media partners are encouraged to view the recorded meeting at: https://video.isilive.ca/kenora/2021-04-27.mp4.html

Present: S. Dias, Board Chair D. Reynard, Member

W. Van Belleghem, Member A. Poirier, Member

D. Canfield, Member H. Pihulak, Board Secretary

J. Duggan, OPP Detachment Commander A. Illman, OPP Operations Staff Sergeant

Declarations of Pecuniary Interest

There were none declared.

Approval of the Agenda - Resolution #1

Moved by D. Canfield, Seconded by A. Poirier & Carried: -

That the agenda of the Regular Kenora Police Services Board for the April 27, 2021 meeting be hereby approved as presented.

Presentations/Delegations

None

Minutes of the Previous Meeting(s) - Resolution #2

Moved by A. Poirier, Seconded by D. Canfield & Carried: -

That the minutes of the last regular meeting of the Kenora Police Services Board held March 25, 2021 be confirmed as written and circulated.

Business Arising from Minutes (Outstanding Items)

Attendance at OAPSB Spring Conference & AGM

Heather confirmed that registration has been confirmed for Sara, Dave, Andrew and Dan. It will need to be reassessed prior to conference if the group can still gather at City Hall for the conference together or if the restrictions will only allow independent attendance.

Because the May Police Services Board meeting conflicts with the conference, the Board meeting will be changed to Wednesday, May 26 at 10:30 a.m. to accommodate the conference attendance. Heather will send the amended meeting invite.

Receipt of Correspondence - Resolution #3

Moved by W. Van Belleghem, Seconded by D. Reynard & Carried: -

That the following correspondence be hereby received by the Kenora Police Services Board:

- ➤ March 25 OAPSB Update on Board Composition
- ➤ April 6 D. Bruyere Zone 1 Meeting information

New Business

Police Services Board Composition – Resolution #3a Moved by D. Reynard, Seconded by A. Poirier & Carried:-

Whereas the new Community Safety Policing Act, 2019 (CSPA), is forecasted to be proclaimed in early 2022; and

Whereas under the new CSPA, all municipalities receiving OPP policing services will have the opportunity to participate on an OPP detachment board and make recommendations to the Province on Board composition; and

Whereas prior to the June 7, 2021 deadline, Municipalities will be required to submit one proposal indicating the recommended composition of their board; and

Whereas municipalities will not be required to identify the names of the individuals that will be participating on the detachment board but identify the number of seats each municipality will be allocated on the detachment board as well as the number of community representatives and provincial appointments; and

Whereas the Kenora OPP detachment services more than one municipality which includes the City of Kenora and the Township of Sioux Narrows-Nestor Falls; and

Whereas the CSPA allows an OPP detachment to establish one, or more than one, OPP detachment board; and

Whereas when detachments that are considering requesting more than one detachment board should consider factors such as geography, variations in population size, calls for service/service demands, the number of municipalities and First Nations within an OPP detachment; and

Whereas the Kenora Police Services Board has assessed the options and needs of the Board moving forward;

Therefore be it Resolved that the Kenora Police Services Board recommends that the new Kenora Police Services Board is a seven (7) person board which will include one member being of Indigenous decent; and further

That due to the physical distance, significant variation in needs of the municipalities, the Kenora and Sioux Narrows-Nestor Falls Police Services Boards remain separate and individual boards to meet the unique needs of this area; and further

That the selection of the community members for the new Kenora Police Services Board be in accordance with the City of Kenora Council Boards and Committees Appointment process.

Discussion: S. Dias had a discussion with the Province around community membership and they are processing the question internally and will take the recommendation forward that the members should be members living within the City of Kenora boundary.

Detachment Commander's Report – Resolution #4 Moved by D. Reynard, Seconded by D. Canfield & Carried:-

That the Kenora Police Services Board hereby accepts the Kenora OPP March 2021 monthly reports as presented.

Discussion: Detachment Commander Duggan reviewed the March 2021 monthly report statistics with the Board. Calls for March were 1,392 calls for service. This is up a little bit from last year, however, last March was the initial onset of the pandemic. Sexual assaults are down overall. Assaults are down and robberies are as well. Have had some residential break and enters but have resulted in arrests. Theft under is the same trends, bikes, sheds. Frauds are up from 1-9 there are a few email frauds where people have been directed to report to anti-fraud centre. Continue to do quite a few vulnerable sector checks. Two ongoing public complaints. Cruiser patrol hours were 736 and foot patrol hours were 83.25. In process of getting marine patrol and summer patrols ready to go.

The average wait time in emergency at the hospital was 2 hours and 39 minutes and still meeting with hospital administration to try and get these hours down lower.

Jeff reviewed the Kenora Mobile Crisis Response Team quarterly stats. It provides a great breakdown of the action of this team.

The OPP is manning a check stop at the Manitoba border have 6 officers and a command post set up at the border. Checking a few hundred vehicles per day and trying to sort through each question. The government has put an order in place and will be there until the order is lifted by the province.

The bikes are here for the bike patrol being launches this summer. They are not new bikes but are new to them. Training hasn't occurred yet. The border operation is sucking resources dry but do intend to get the training done this summer and everything is coming together except the training piece.

In the first week it was not deemed as cottage construction as essential. The order doesn't specify what essential work is. As of Saturday morning they are allowing contractors through to do construction projects but are hoping that contractors from out of province that are working with contractors locally are taking all precautions. The variants are on the rise in Manitoba and this is the reason that the border is closed trying to prevent the spread.

Trying to get down to a 60 minute wait time at the hospital as the provincial standard established. The hospital has done some renovations to have a secure room for these patients and try to make it more of a handoff to the hospital once the paperwork is completed.

Detachment Commander Duggan provided a thank you to Adam, Jim Neild and all the officers who are working at the provincial border closure. All of the border patrol is on overtime and a lot of these officers are working on their days off and there are six officers working 24/7.

Next Meeting Date

May 26, 2021 @ 10:30 a.m. – Virtual

Adjourn to Closed Session - Resolution #5

Moved by D. Canfield, Seconded by W. Van Belleghem & Carried:-

That in accordance with Subsection 35(4) of the Police Services Act, authorization is now given for the Police Services Board to adjourn to a closed session at 8:30 a.m. under section:

(b) Intimate financial or personal matters (1 item)

Reconvene & Adjournment – Resolution #6

Moved by W. Van Belleghem, Seconded by A. Poirier & Carried: -

That the Board reconvenes to its open session at 8:45 a.m. with no reports from its closed session; and further

That the Regular Kenora Police Services Board meeting be hereby adjourned at 8:46 a.m.



Kenora Detachment 350 Hwy 17A Kenora, On, P9N 3X7 807-548-5534

Inspector Jeffrey P. Duggan Detachment Commander

Report to Kenora Police Services Board

APRIL MAY 2021 Financial:

See MPB Financial Report

Policing Annual Costs:

Actual Costs – 2011	\$ 6,171,359.00
Actual Costs – 2012	\$ 5,882,408.00
Actual costs – 2013	\$ 5,917,335.00
Actual costs – 2014	\$6,712,397.00
Actual Costs – 2015	\$6,464,472.00
Actual Costs – 2016	\$6,047,978.00
Actual cost – 2017	\$5,631,454.00
Actual Costs – 2018	\$5,813,375.00
Actual Costs – 2019	\$6,150,401.00
Estimated Costs – 2020	\$6,076,558.00
Actual Costs – 2020	\$ 5,991,453.00
Estimated Costs – 2021	\$6,471,490.00

Operations:

Total Number of Calls for Service:

April	
1359	
May	
1550	

Police Services Board Report for Kenora PSB Report April 2021 RMS Records Management System April - 2021

Violent Crime						
Actual		Apr	1	Year	to Da	te - April
	2020	2021	% Change	2020	2021	% Change
Murder	0	0		0	0	
Other Offences Causing Death	0	0		0	0	
Attempted Murder	0	0	-	0	0	
Sexual Assault	7	5	-28.6%	23	11	-52.2%
Assault	22	27	22.7%	85	88	3.5%
Abduction	0	0		1	0	-100.0%
Robbery	0	1		3	1	-66.7%
Other Crimes Against a Person	7	8	14.3%	27	25	-7.4%

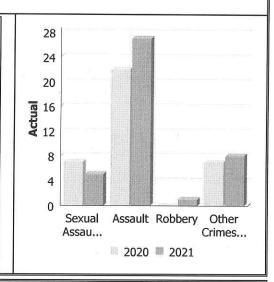
36

41

13.9% 139

125

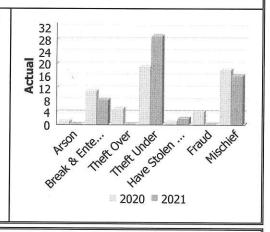
-10.1%



Property Crime

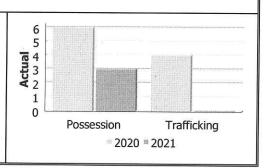
Total

Actual		Apr	il	Year to Date - April			
	2020	2021	% Change	2020	2021	% Change	
Arson	1	0	-100.0%	1	1	0.0%	
Break & Enter	11	8	-27.3%	30	31	3.3%	
Theft Over	5	0	-100.0%	21	2	-90.5%	
Theft Under	19	29	52.6%	112	.130	16.1%	
Have Stolen Goods	1	2	100.0%	3	6	100.0%	
Fraud	4	0	-100.0%	30	20	-33.3%	
Mischief	18	16	-11.1%	49	51	4.1%	
Total	59	55	-6.8%	246	241	-2.0%	



Drug Crime

Actual		Apr	il	Year to Date - April			
	2020	2021	% Change	2020	2021	% Change	
Possession	6	3	-50.0%	14	10	-28.6%	
Trafficking	4	0	-100.0%	8	2	-75.0%	
Importation and Production	0	0		0	0		
Total	10	3	-70.0%	22	12	-45.5%	



Clearance Rate

Detachment: 2F - KENORA Location code(s): 2F00 - KENORA Area code(s): 2008 - Kenora

Data source date:

2021/06/19

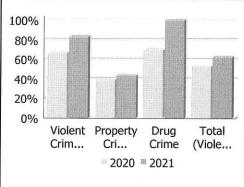
Report Generated by: Duggan, Jeffrey

Report Generated on:

22-Jun-21 3:37:46 PM PP-CSC-Operational Planning-4300

Police Services Board Report for Kenora PSB Report April 2021 RMS Records Management System April - 2021

Clearance Rate			Year to Date - April			
1	2020	2021	Difference	2020	2021	Difference
Violent Crime	66.7%	82.9%	16.3%	68.4%	84.0%	15.6%
Property Crime	39.0%	43.6%	4.7%	31.3%	38.6%	7.3%
Drug Crime	70.0%	100.0%	30.0%	81.8%	100.0%	18.2%
Total (Violent, Property & Drug)	52.8%	62.8%	10.0%	48.0%	56.5%	8.5%



Criminal Record and Vulnerable Sector Screening Checks Actual April Year to Date - April 2020 2021 % 2020 2021 % Change Change Criminal Record Checks 1 20 1,900.0% 94 90 -4.3%

57

58.3%

36

Criminal Record ... Vulnerable Secto... 0 20 40 60

Data contained within this report is dynamic in nature and numbers will change over time as the Ontario Provincial Police continue to investigate and solve crime.

385

107.0%

186

Data Utilized

Vulnerable Sector

Screening Checks

- Major Crimes
- Niche RMS All Offence Level Business Intelligence Cube

nding Month	Starting Month	Starting Year
April	April	2021

Police Services Board Report for Kenora Integrated Court Offence Network April - 2021

Offence Count	٥	April - 2021	_	Уeг	Year to Date - April	- April
Control of the control	2020	2021	% Change	2020	2021	% Change
Highway Traffic Act	65	71	9.2%	200	228	14.0%
Criminal Code Traffic	8	4	-50,0%	23	14	-39.1%
Criminal Code Non-Traffic	109	96	-11.9%	449	426	-5.1%
Liquor Licence Act	0	0	0.0%	2	2	0.0%
Controlled Drugs and Substand	14	11	-21.4%	43	42	-2.3%
All violations	196	182	7 10	717	717	70.7%



		w	29	ω	82	020	Yea	
		1	ω	6	121	2021	Year to Date - April	
		-66.7%	-89.7%	100.0%	47.6%	% Change	- April	
		FFEI 10	NCE 20	cou		40	50	
SPE				21				廳2020 〒2021
SPEEDING							13	
SEATBELT	1							227
ELT	3							₩2020 ≈2021
								021
IMPAIRED		8						
€D	0							
		rist tryys						
DIS								
굮	3							
DISTRACTED	0							

Integrated Court Offence Network data is updated on a monthly basis; Data could be as much as a month and a half behind Data Utilized

Speeding Seatbelt Impaired Distracted

April - 2021 % Change 2020 2021 % Change 104.8% 1 104.8% 1 200.0% 8 0 -100.0% 3 0 -100.0%

Traffic Related Charges

Offence Count

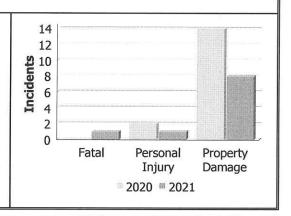
Ministry of Attorney General, Integrated Court Offence Network Integrated Court Offence Network Business Intelligence Cube

Julie Follis	Report Generated By
17/05/21	Report Generated On:
14-May-21	Data Source Date:
2F00 - 2008	Detachment:

Police Services Board Report for Kenora PSB April 2021 CRS Collision Reporting System April - 2021

Motor Vehicle Collisions by Type

Incidents		Apr	il	Year	to Da	te - April
0	2020	2021	% Change	2020	2021	% Change
Fatal	0	1		0	1	
Personal Injury	2	1	-50.0%	6	9	50.0%
Property Damage	14	8	-42.9%	95	73	-23.2%
Total	16	10	-37.5%	101	83	-17.8%



Fatalities in Detachment Area

Inc	idents	April			Year to Date - April		te - April
is a second of the second of t	14	2020	2021	% Change	2020	2021	% Change
Motor Vehicle Collision	Fatal Incidents	0	1		0	1	
	Alcohol Related	0	0	V	0	0	
Off-Road Vehicle	Fatal Incidents	0	0		0	0	
	Alcohol Related	0	0		0	0	
Motorized Snow Vehicle	Fatal Incidents	0	0		0	0	
	Alcohol Related	0	0	144	0	0	

Persons Killed		Apri	14		Year to Da	te - April
	2020	2021	% Change	2020	2021	% Change
Motor Vehicle Collision	0	1		0	1	
Off-Road Vehicle	0	0		0	0	
Motorized Snow Vehicle	0	0		0	0	

Police Services Board Report for Kenora PSB April 2021 CRS Collision Reporting System April - 2021

Incidents	April			Year	to Date	e - April	1		
	2020	2021	% Change	2020		% Change		1	
Speeding as a contributing factor	0	0	0	0	0	0		nts	
Where alcohol is involved	0	0	0	0	0	0		Incidents	
Wildlife as a contributing factor	0	0	0	0	0	0			
Inattentive driver as a contributing factor	0	1	0	0	1	0		0 0	nol iife
Persons Killed	April	14		Year t	o Date	e - April		closon.	Alcohol Wildlife
	2020	2021	% Change	2020	2021	% Change			Actoral widthe
Seatbelt as a contributing factor	0	1	0	0	1	0			2020 2021

Data Utilized

- SQL online application reporting system OPP CRS 2.3.09
- Collision Reporting System Business Intelligence Cube

Detachment: 2F - KENORA Location code(s): 2F00-KENORA

Data source date: 2021/06/21

Report Generated by: Duggan, Jeffrey

Police Services Board Report for Kenora PSB Report April 2021 CAOC 2021/Apr

Public Complaints	
Policy	0
Service	0
Conduct	0

Date information collected from Professional Standards Bureau Commander Reports: 2021-06-22 **Data Source**

Ontario Provincial Police, Professional Standards Bureau Commander Reports

- Includes all public policy, service and conduct complaints submitted to the Office of the Independent Police Review Director (OIPRD)

Secondary Employment

Daily Activity Reporting Patrol Hours	
Total Hours	2021/Apr
Number of Cruiser Patrol Hours	563.75
Number of Motorcycle Patrol Hours	0.00
Number of Marine Patrol Hours	0.00
Number of ATV Patrol Hours	9.50
Number of Snowmobile Patrol Hours	0.00
Number of Bicycle Patrol Hours	0.00
Number of Foot Patrol Hours	82.00
Number of School Patrol Hours	10.50

Data source (Daily Activity Reporting System) date: 2021/06/25

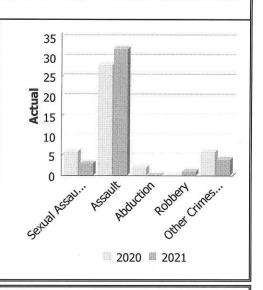
Detachment: 2F - KENORA **Location code(s):** 2F00 - KENORA

Area code(s): 2008 - Kenora (old association)

Report Generated by: Duggan, Jeffrey

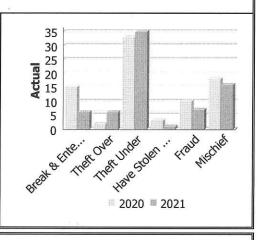
Police Services Board Report for Kenora Records Management System May - 2021

Violent Crime						
Actual		Ma	у	Year	to Da	te - May
	2020	2021	% Change	2020	2021	% Change
Murder	0	0		0	0	
Other Offences Causing Death	0	0		0	0	
Attempted Murder	0	0		0	0	
Sexual Assault	6	3	-50.0%	29	14	-51.7%
Assault	28	32	14.3%	113	120	6.2%
Abduction	2	0	-100.0%	3	0	-100.0%
Robbery	0	1		3	2	-33.3%
Other Crimes Against a Person	6	4	-33.3%	33	29	-12.1%
Total	42	40	-4.8%	181	165	-8.8%



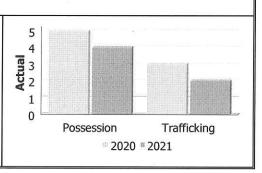
Property Crime

Actual		Ma	У	Year	to Dat	te - May
=	2020	2021	% Change	2020	2021	% Change
Arson	0	0		1	1	0.0%
Break & Enter	15	6	-60.0%	45	37	-17.8%
Theft Over	2	6	200.0%	23	8	-65.2%
Theft Under	33	35	6.1%	145	163	12.4%
Have Stolen Goods	3	1	-66.7%	6	7	16.7%
Fraud	10	7	-30.0%	40	27	-32.5%
Mischief	18	16	-11.1%	67	67	0.0%
Total	81	71	-12.3%	327	310	-5.2%



Drug Crime

Actual		May	У	Year	to Da	te - May
	2020	2021	% Change	2020	2021	% Change
Possession	5	4	-20.0%	19	14	-26.3%
Trafficking	3	2	-33.3%	11	4	-63.6%
Importation and Production	0	0		0	0	10.0
Total	8	6	-25.0%	30	18	-40.0%



Detachment: 2F - KENORA **Location code(s):** 2F00 - KENORA **Area code(s):** 2008 - Kenora

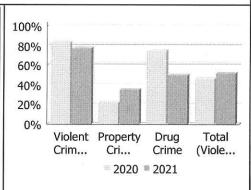
Data source date: 2021/06/12

Report Generated by: Follis, Julie

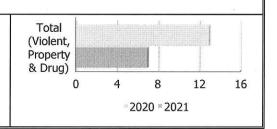
Report Generated on: 17-Jun-21 1:48:47 PM PP-CSC-Operational Planning-4300

Police Services Board Report for Kenora Records Management System May - 2021

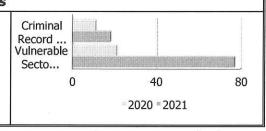
Clearance Rate						(ii)
Clearance Rate		May		Yea	r to Date	- May
¥	2020	2021	Difference	2020	2021	Difference
Violent Crime	83.3%	77.5%	-5.8%	71.8%	81.8%	10.0%
Property Crime	22.2%	35.2%	13.0%	29.0%	38.1%	9.0%
Drug Crime	75.0%	50.0%	-25.0%	80.0%	83.3%	3.3%
Total (Violent, Property & Drug)	46.3%	52.1%	5.8%	47.6%	55.4%	7.9%



Unfounded Unfounded Year to Date - May May 2020 2021 % 2020 2021 Change Change Total (Violent, Property 13 -46.2% 66 43 -34.8% & Drug)



Criminal Record and	Vuln	erabl	e Secto	r Scr	eenin	g Check
Actual		May	,	Year	to Dat	te - May
	2020	2021	% Change	2020	2021	% Change
Criminal Record Checks	11	18	63.6%	105	108	2.9%
Vulnerable Sector Screening Checks	21	77	266.7%	207	462	123.2%



Data contained within this report is dynamic in nature and numbers will change over time as the Ontario Provincial Police continue to investigate and solve crime.

Data Utilized

- Major Crimes
- Niche RMS All Offence Level Business Intelligence Cube

Detachment: 2F - KENORA **Location code(s):** 2F00 - KENORA **Area code(s):** 2008 - Kenora

Data source date: 2021/06/12

Report Generated by:

Follis, Julie

Starting Year Starting Month Ending Month

Police Services Board Report for Kenora Integrated Court Offence Network May - 2021

Criminal Co	de and Prov	incial St	Criminal Code and Provincial Statutes Charges Laid	es Laid		
Offence Count	7	May - 2021		Yea	Year to Date - May	- May
Gircing Court	2020	2021	% Change	2020	2021	% Change
Highway Traffic Act	123	N/A	N/A	323	N/A	N/A
Criminal Code Traffic	18	14	-22.2%	48	39	-18.8%
Criminal Code Non-Traffic	145	111	-23.4%	607	577	-4 9%
Liquor Licence Act	1	N/A	N/A	s s	N/A	N/A
Controlled Drugs and Substances Act	13	7	46.2%	56	53	-5.4%
All violations	300	132	-56.0%	1037	669	-35.5%

Henry Henry	OFFENCE COUNT
	0 20 0 0 0 0 0 0 0 0 0 0 0 0 0 0 0 0 0
HIGHWAY TRAFFIC	0.
CRIMINAL CODE TRAFFIC	18
CRIMINAL CODE NON- LIQUOR LICENCE ACT CONTROLLED DRUGS TRAFFIC	111 110501 10000
- LIQUOR LICENCE ACT	ű.
CONTROLLED DRUGS	13

Year to Date - May 70 20 20 20 20 20 20 20	Vear to Date - May 70 20 2020 2021 % Change 40 40 41 41 41 41 41 41	Vear to Date - May 70 20 2020 2021 % Change 50 12 12 12 12 12 12 12 1	Year to Date - May 70 20 2021 % Change 50 12 12 12 12 12 12 12 1	Vear to Date - May 70 2021 90 Change 50 121 12	Year to Date - May 70 20 2021 % Change 50 12 N/A N/A N/A 10 10 10 10 10 10 10 1
2021 % Change 50 N/A N/A N/A 17.5% 20 N/A N/A 17.5% 20 SPEEDING SPEEDING	2021 % Change 50 N/A N/A N/A 17.5% 30 N/A N/A 200 30 SPEEDING SEATE	2021 % Change 50 20 20 20 20 20 20 20 20 20 20 20 20 20	2021 % Change 50	2021 % Change	2021 % Change 50 80 80 80 80 80 80 80 80 80 80 80 80 80
OFFENCE COUNT OFFENCE COUNT OFFENCE COUNT OFFENCE COUNT	OFFERCE COUNT OFFERCE COUNT SPEEDING SPEEDI	OFFENCE COUNT OFFENC	OFFENCE COUNT OFFENCE COUNT SPEEDING SPEEDING SPEEDING SPEEDING SPEEDING	OFFENCE COUNT OFFENC	OFFERDE COUNT OFFERDE COUNT SPEEDING SPEEDI
20 0 0 0 0 0 0 0 0 0 0 0 0 0 0 0 0 0 0	SPEEDING SEATO	70 85 85 85 85 85 85 85 85 85 85 85 85 85	76	70 #221 #221 #221 #221 #221 #221 #22	50 SPEEDING SEATBELT IMPAIRED
S PEE DING	SPEEDING SEATE	SPEEDING SEATBELT OF SEATBELT	SPEEDING SEATURELT	SPEEDING SEATSELT IMPAINED	SPEEDING SEATTEET IMPAIRED
	5 FATE	SEATBELT	SEATBELT	SEATEET IMPAIRED	SEATBELT IMPARED
	A T B	ATBELT	■ 2005 = 2221	13 13 19 19 19 19 19 19 19 19 19 19 19 19 19	ATBELT IMPANED 19

Integrated Court Offence Network data is updated on a monthly basis: Data could be as much as a month and a half behind Data Utilized
Ministry of Attorney General, Integrated Court Offence Network
Integrated Court Offence Network Business Intelligence Cube

Speeding Seatbelt Impaired Distracted

Offence Count

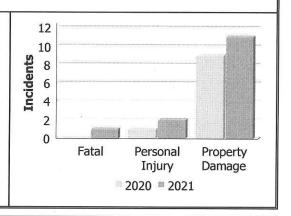
Report Generated By	eport Generated On:	Data Source Date:	etachment:	



Police Services Board Report for Kenora Collision Reporting System May - 2021

Motor Vehicle Collisions by Type

Incidents		Mar	/	Yea	r to Da	te - May
	2020	2021	% Change	2020	2021	% Change
Fatal	0	1		0	2	
Personal Injury	1	2	100.0%	7	11	57.1%
Property Damage	9	11	22.2%	104	84	-19.2%
Total	10	14	40.0%	111	97	-12.6%



Fatalities in Detachment Area

The state of the s	TOTAL PROPERTY OF THE PROPERTY										
Inc	idents				Ма	ау		Υe	ear to D	ate - May	
×	- 27		2	020	2021	% Cl	nange	2020	2021	% Chang	e
Motor Vehicle Collision	Fatal Incid	lents		0	1			0	2		-
	Alcohol Re	elated		0	0			0	0		
Off-Road Vehicle	Fatal Incid	lents		0	0			0	0		
E	Alcohol Re	elated		0	0			0	0		
Motorized Snow Vehicle	Fatal Incid	lents		0	0		-	0	0		
	Alcohol Re	lated		0	0			0	0		
Persons Killed			N	1ay				Year t	o Date	- May	
		2020	2021		% Char	nge	2020	202	1	% Change	
Motor Vehicle Collision		0		1			()	2		
Off-Road Vehicle		0		0			(0		7.0
Motorized Snow Vehicle		0		0			()	0		

Detachment: 2F - KENORA Location code(s): 2F00-KENORA

Data source date: 2021/06/16

Police Services Board Report for Kenora Collision Reporting System

May - 2021

Primary Causal Fac	tors	in Fat	tal Moto	r Veh	icle (Collisions	5	
Incidents	May			Year	to Date	e - May	1	
	2020	2021	% Change	2020	2021	% Change		
Speeding as a contributing factor	- 0	1	0	0	1	0		nts
Where alcohol is involved	0	0	0	0	0	0		Incidents
Wildlife as a contributing factor	0	0	0	0	0	0		I
Inattentive driver as a contributing factor	0	. 0	0	0	1	0		o was the tri-
Persons Killed	May			Year t	o Date	e - May		Speed Mcd. Mid. sine D.
	2020	2021	% Change	2020	2021	% Change		Speeding Michal Midlife Dr
Seatbelt as a contributing factor	0	1	0	0	2	0		2020 2021

Data Utilized

- SQL online application reporting system - OPP CRS 2.3.09

- Collision Reporting System Business Intelligence Cube

Detachment: 2F - KENORA Location code(s): 2F00-KENORA Data source date:

2021/06/16

Report Generated by: Follis, Julie

Police Services Board Report for Kenora PSB Report April 2021 CAOC 2021/May

Public Complaints	-
Policy	0
Service	0
Conduct	0

Date information collected from Professional Standards Bureau Commander Reports: 2021-06-22 **Data Source**

Ontario Provincial Police, Professional Standards Bureau Commander Reports

- Includes all public policy, service and conduct complaints submitted to the Office of the Independent Police Review Director (OIPRD)

Secondary Employment

Daily Activity Reporting Patrol Hours	
Total Hours	2021/May
Number of Cruiser Patrol Hours	544.00
Number of Motorcycle Patrol Hours	0.00
Number of Marine Patrol Hours	0.00
Number of ATV Patrol Hours	1.50
Number of Snowmobile Patrol Hours	0.00
Number of Bicycle Patrol Hours	0.00
Number of Foot Patrol Hours	95.25
Number of School Patrol Hours	0.00

Data source (Daily Activity Reporting System) date: 2021/06/25

Detachment: 2F - KENORA **Location code(s):** 2F00 - KENORA

Area code(s): 2008 - Kenora (old association)

Report Generated by:Duggan, Jeffrey

Kenora OPP Historical Data 2016-2021

במווז וכו זכו אוכם	January	February	March	April	May	June	July	August	September	October	November	December	Total
2016	1,040	1,093	1,132	1,231	1,181				•				5 677
2017	936	1,053	1,398	1,436	1,396								6.219
2018	1,237	1,292	1,414	1,490	1,522				12	9			6 955
2019	1,265	1,228	1,463	1,753	1,832	13							7 541
2020	1,142	1,268	1,275	1,387	1,672	02							6 744
2021	1,233	1,149	1,329	1,359	1,550					3			6.620
Sexual Assaults	Vanual	February	March	April	, and a second								
							Amr	August	September	October	November	December	Total
SULP	Ω	H	2	4	9		ft.	*				б	18
2017	2	4	5	10	9	e							77
2018	3	3	5	3	9		is I						20
2019	9	4	3	æ	0	21	¥						16
2020	3	10	3	5	4								25
2021	1	3	Т	5	E.								13
													2
Assaults	January	February	March	April	May	June	Ajnr	August	September	October	November	December	Total
2016	18	20	30	21	24								113
2017	33	21	34	37	28				5				153
2018	28	24	31	31	36				2	RI SI			150
2019	26	25	20	41	22								13/
2020	17	17	23	21	27						×		107
2021	19	21	16	27	32								17

Robbery	January	February	March	April	May	June	July	August	September	October	November December	Total
2016	0	0	0	0		1						
2017	2	1	2	2	,,,	1				¥)		
2018	0	8	4	4		2						
2019	2	0	1	1		2					8	
2020	0	0	8	0		0						

Break and Enter January February March April May June July August September October November 2016 20 4 3 3 6 7 6	2021	1 0	0	0	0	П					8			. 1
2016 20 4 1 2 1 2 1 2 1 2 1 2 1 2 1 2 1 2 1 2 1 2 1 2 1 2 3 3 3 3 3 3 3 3 3 3 3 3 3 3 3 3 3 3 4 4 4 4 4 4 4 4 4 4 4 <th>reak and Enter</th> <th>January</th> <th>February</th> <th>Warch</th> <th>April</th> <th>May</th> <th>· sull</th> <th>Ž</th> <th></th> <th>Compose</th> <th></th> <th></th> <th></th> <th>1 1.</th>	reak and Enter	January	February	Warch	April	May	· sull	Ž		Compose				1 1.
2017 4 3 6 7									Jengary	Schelling	ianonao.	Jaguaran and and and and and and and and and a	лесешрег	lotal
2018 3 4	201			3	9	9			i i					67
2019 8 8 8 13 13 13 13 13 14 11 </td <td>201</td> <td></td> <td>4</td> <td>4</td> <td>4</td> <td>4</td> <td></td> <td></td> <td></td> <td></td> <td></td> <td></td> <td></td> <td>19</td>	201		4	4	4	4								19
2020 6 4 4 11 </td <td>201</td> <td></td> <td></td> <td>8</td> <td>13</td> <td>13</td> <td>20</td> <td></td> <td></td> <td>1</td> <td></td> <td></td> <td></td> <td>3 5</td>	201			8	13	13	20			1				3 5
2021 February March April May June July August September October 2016 20 23 18 10 27 may June July August September October 2016 20 23 31 27 may may <td< td=""><td>202</td><td></td><td></td><td>4</td><td>11</td><td>11</td><td></td><td></td><td>21</td><td></td><td></td><td></td><td>i de</td><td>38</td></td<>	202			4	11	11			21				i de	38
2016 20 23 June June July August September October 2016 20 23 31 10 27 10 27 10 27 10 27 10 10 27 10 10 27 10 27 10 27 10 10 27 10 10 27 10 10 27 10 10 10 27 10 10 10 27 10 10 27 10 10 10 27 10 10 27 10 10 10 27 10 10 10 27 10 10 27 10 <t< td=""><td>202</td><td></td><td>9</td><td>∞ 1</td><td>8</td><td>9</td><td></td><td></td><td></td><td></td><td></td><td>></td><td></td><td>1/2</td></t<>	202		9	∞ 1	8	9						>		1/2
2016 20 23 18 10 27 9 7 9 7 9 7 9 7 9 7 9 7 9 7 9	Theft Under	January	February	March	April	May	June	VIDI	August	September	October	November	Pocombox	Total
2017 4 17 15 23 31 9<				18	1								Ballipana	80
2018 38 28 46 53 46 53 46 53 46 53 45 45 45 45 45 46 45 46 45 46 45 46 45 46 45 46 45 46 45 46 46 45 46 46 46 45 46 4	201	24 24		15	23	31								00 00
2019 45 26 45 45 45 45 46 47 45 46 45 46 45 46 45 46 4	201			50	46	53	21							215
2020 35 26 17 26 35 9 36 9 36 9 <th< td=""><td>201</td><td></td><td>22</td><td>38</td><td>24</td><td>45</td><td></td><td>8</td><td></td><td></td><td></td><td></td><td></td><td>174</td></th<>	201		22	38	24	45		8						174
2021 38 23 31 29 35 36 35 37 4 4 4 4 5 6 7 7 4 4 4 4 5 6 7 7 7 4 4 4 4 4 5 8 9 7 7 7 7 7 7 7 7 8 7 8 9 <t< td=""><td>202</td><td>3</td><td>26</td><td>17</td><td>17</td><td>26</td><td></td><td></td><td></td><td></td><td></td><td></td><td></td><td>121</td></t<>	202	3	26	17	17	26								121
2016 4 5 6 5 7 May June July August September October 2016 4 5 6 5 7 6 7	202			31	29	35								156
4 5 6 5 7 6 6 7 6 8 9 6 8 9 7 8 7 8 7 8 7 8	Fraud	January	February	March	April	Mav	June	vini	August	Sentember	Ortober	November	Docombox	<u>.</u>
2 5 5 8 8 12 15 14 10 6 8 26 12 12 1 3 5 4 9 0	201		5						0			I DOMINION ON I		l Otal
8 12 15 14 10 6 8 26 12 12 1 3 5 4 9 0	201		5	5	∞	6			ez.	2)			67	72
10 6 8 26 12 12 1 3 5 4 9 0	201		12	15	14	8		(4)						77
12 12 1 3 5 4 9 0	201	W.	9	8	26	9			12		5			5 2
5 4 9	202		12	1	3	∞	5.		5					36
	202		4	6	0	7		,) C

Kenora OPP Historical Data 2016-2021

Mischief		January	February	March	April	May	June	July	August	September	October	October November December	December	Total
	2016	10	10	∞	10	19				•				
	2017	4	8	12	12	17								
	2018	14	∞	7	7	20				33			(*)	
E .	2019	7	14	11	14	23		1	:# :2					
	2020	∞	6	12	16	14							e	
:=	2021	16	10	00	16	16								

February		March	April	May	June	July	August	September	October	November	November December	Total
33 69	69	2	44	76)					264
33 37	37		43	62								100
90 148	148		122	141				111				T81
42 74	74		108	51			¥					351
52 47	47		123	46		7.5					, 8	207
40 62	62		71	*								200

ninal Code Non-Traffic	January	February	March	April	May	June	July	August	September	October	November	December	Total
2016	161	133	136	128	126			5					684
2017	115	91	227	201	178								612
2018	166	157	204	201	272								1 000
2019	213	193	166	209	214		v						1,000
2020	139	159	113	124	152		6 0						783
2021	. 28	26	45	96	111			×			,		306

Traffic Related Speeding	January	February	March	April	May	June	July	August	September	October	November December	December	Total
2016	11	П	9	12	21								-Otal
2017	9	6	5	6	20								TO OF
2018	32	46	65	65	83				15	8)			4 4
2019	32	11	35	39	42								167
2020	12	22	27	21	09								159

Kenora OPP Historical Data 2016-2021